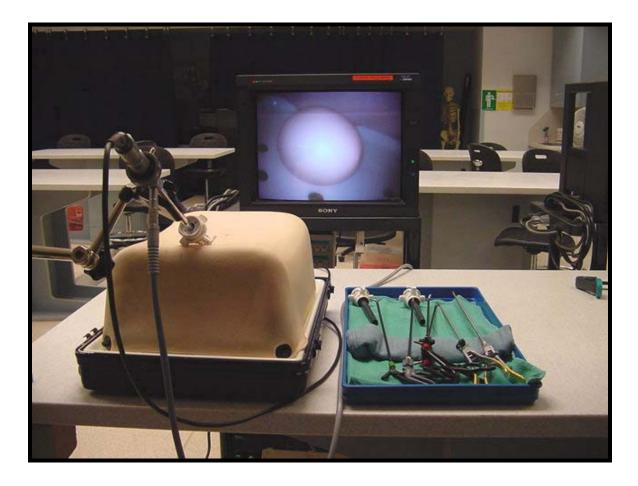

## **OVARIAN CYST**

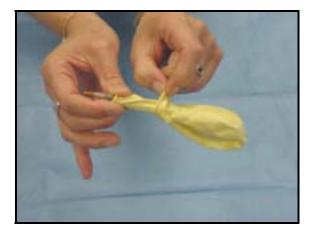


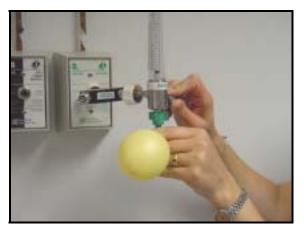
## **Ingredients**

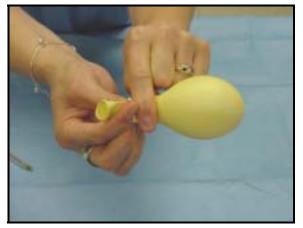
Two white rubber balloons
Liquid honey in a conenosed bottle

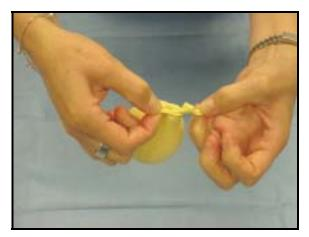
Air tank
Scotch tape or suction
cup and crocodile clamp
Lap trainer









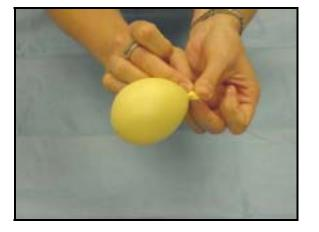


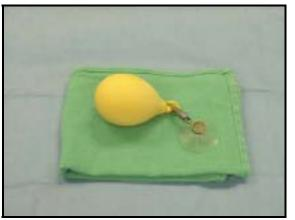
1. Put one balloon inside the honey-filled balloon


2. Inflate the balloon which is inside with air to make a sphere with a diameter of approximately 4 cm

3. Tie off the inner balloon tightly

4. Tie off the outside balloon separately







5. Fasten the crocodile clamp to the suction cup. Attach crocodile clamp to the balloon

6. Secure the model to the bottom of the lap trainer with the bottom towards the student (Scotch tape can be used in the place of suction cup for anchor)

Cover the trainer with skin